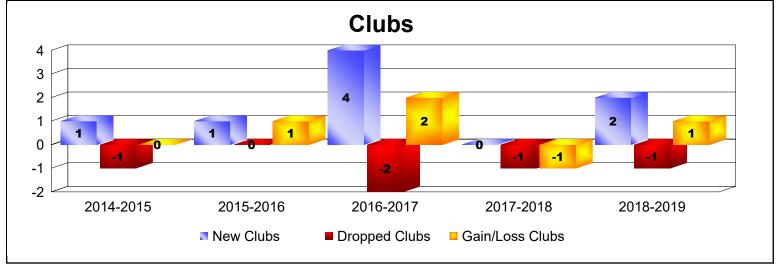
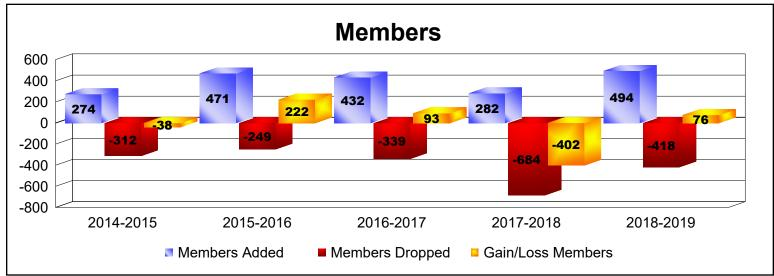
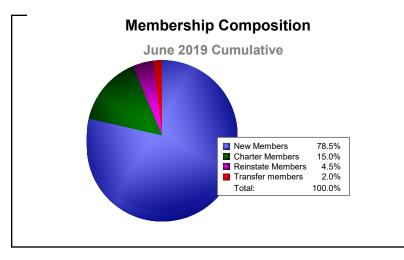
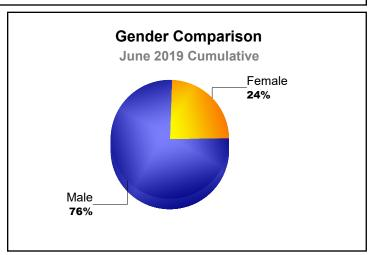
District 300 E2 As of June 2019 Cumulative

Year	New Clubs	Dropped Clubs	Gain/ Loss Clubs	New Members	Charter Members	Reinstate Members	Transfer Members	Total Member Added	Total Members Dropped	Gain/ Loss Members
2014-2015	1	-1	0	172	42	56	4	274	-312	-38
2015-2016	1	0	1	369	49	44	9	471	-249	222
2016-2017	4	-2	2	263	133	33	3	432	-339	93
2017-2018	0	-1	-1	231	9	27	15	282	-684	-402
2018-2019	2	-1	1	388	74	22	10	494	-418	76
Average	2	-1	1	285	61	36	8	391	-400	-10









MBR0065 Page 1 of 1 10/23/2019 1:29:18PM